







Extra Loud Big Button Cordless Phone

The Clarity Professional **W425 Pro**[™] is an extra loud cordless telephone with speech enhancing Clarity Power[™] technology and 45 decibels of amplification that not only makes conversations louder, but easier to understand.

Other features include an adjustable extra loud ringer, bright visual ringer, large backlit keys, and 13 memory keys.



Hear Clearly. The Clarity Power[™] featuring speech enhancing technology enables loud and clear conversation.

- Amplifies incoming sound up to 45 decibels
- Speech enhancing technology specifically caters sound to those with hearing loss

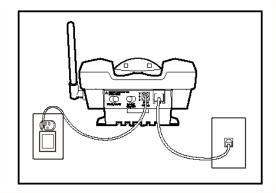
Easy to Use. The large backlit keys and hands-free headset ability make the phone easy to use and easy to see.

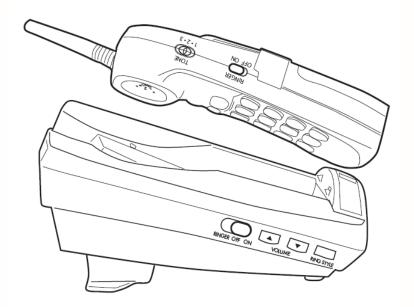
- Large backlit keys with high contrast numbers
- 13 speed dial buttons
- Direct connection to assistive listening devices or headset (2.5mm)

Superior Technology. Clarity's dedication to innovation provides each phone with effective solutions to better fit into your lifestyle.

- 900MHz transmission frequency reduces interference and is Wi-Fi friendly
- Adjustable Extra loud ringer (90dB)
- Super bright visual ringer
- Hearing Aid Compatible and TIA-1083 Compliant







The power adapter and telephone line ports are located on the back of the base.


Note. Both are required to be plugged in for phone to be operational.

Install battery by removing battery door on back of handset and connecting the white plug into handset.

After installing adapter and phone line, place the handset face down on base unit to charge.

Charge battery for 12 hours before first use.



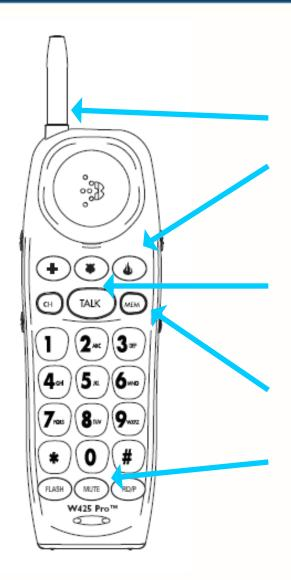


Adjusting the **TONE** switch allows you to customize your hearing experience. Since we all have different hearing preferences we suggest exploring each setting to find the one most comfortable for you.

The three available settings are:

- 1. **Flat** frequency response. Best for hearing aid users.
- 2. **High** Frequency emphasis. Best to hear high frequency sounds.
- 3. Clarity Power. Makes words clearer and easier to understand.





Antenna/Visual Ringer

One Touch Memory Buttons. Dial a number with a simple press of the button. Can be used for emergency contacts or often used numbers.

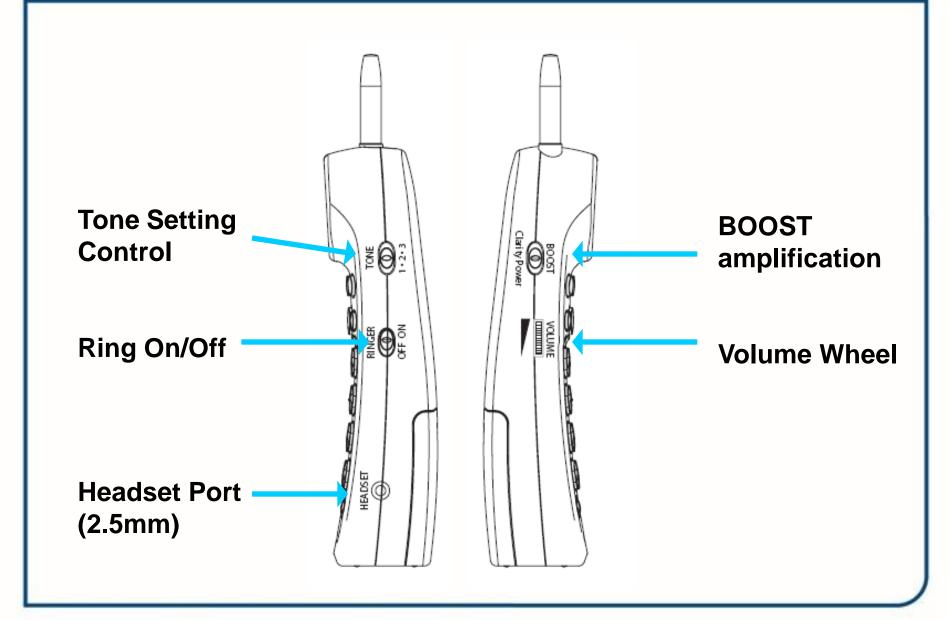
TALK. Press to start an outgoing call or answer an incoming call. Will light up when phone is in use.

MEM button. Use to assign speed dial numbers into the keypad.

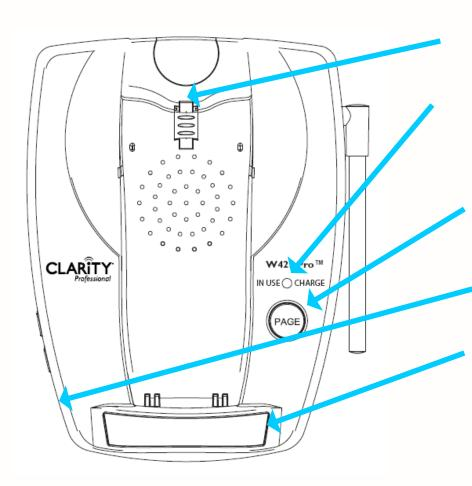
Mute. Press to mute the microphone of the handset.











Handset Tab. Rotate if phone is to be wall mounted.

In Use/Charge LED.One Lights green when phone is in use or is charging on base.

Page. Press to located handset when off the base.

Ringer Controls. Located on the side of the base. Adjusts volume of ringer, turns ringer off, and changes ringer style.

Visual Ringer. Illuminates red when the phone is ringing.





To Store numbers into memory

- 1. Press the MEM button.
- 2. Dial the number you wish to store.
- 3. Press the MEM button again.
- 4. Press either the emergency button or the number on the dial pad that you wish to store the number to.
- 5. A long beep will indicate the programming process is complete.

To Dial from Memory

- 1. Press the TALK button.
- 2. Press the MEM button.
- 3. Press the number on the dial pad where the desired number has been stored.

To Dial From Emergency Storage Location

- 1. Press the TALK button.
- 2. Press the desired emergency button.





Part #: 51341.921 Item UPC Code: Inner Carton: n/a

Inner Carton UPC: n/a

Master Carton: 20.75" x 9" x 11"

Master Weight: 20.63 lbs

Master Carton UPC:

Amplification dB Level: 45B

Handset Dimensions: 7 x 2 x 1.25 (H x W x D)

Base Dimensions: $3 \times 5.5 \times 4 (H \times W \times D)$

Handset Weight: 3.14 oz

Base Weight: 5.04 oz

Total Unit Weight: 2.66 lbs

Battery: 3.6V 600mAh Ni-MH

AC Adapter: Batteries: 7.5VDC, 500mA